Games & activities instructions	2
Sound pictures	4
Bottle top letters initial sounds	17
Bottle top letters blends	18
Word wheels	19
Word wheel word combinations	22
Consonant blends	23
Circle of Sounds	24
The Cube	25



### **Phonics Games: Initial sounds**

I spy: I spy with my little eye something that starts with ....e.g. 'p'

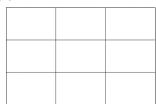
**Picture sorting** – have a collection of small pictures beginning with different sounds, "Sound pictures". Students put the same ones together, e.g. all the pictures beginning with 'a' in one pile and 'b' in another. A picture pocket chart is good for storing the little cards. Alternatively, organize the sound pictures in zip-lock bags of 3-letters, e.g. a,b,c pictures go in one bag and students just sort a,b,c pictures rather than the whole range of alphabet pictures.

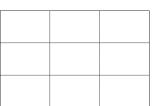
#### The Box Game

Have 6 different sounds, each stuck to one surface of the box, e.g. a,b,c,d,e,f. Have around the table various pictures of objects starting with these letters. The player throws the box in the air. For which ever sound is on the top of the box, the player must grab a picture starting with that sound.

#### **Sound Bingo**

Make Bingo boards by taking a piece of A4 paper, landscape orientation, and divide it into 9 rectangles using a ruler and a marker. Use the picture-object collection from the Pre-school session. Also make a set of alphabet letter-cards. (Before making the letter-cards trainees can make a personal alphabet lettering chart that they can use to refer to for forming the letters correctly.)





To play:

- 1. Each player fills their board with little pictures of initial sounds objects, e.g. a f
- 2. Place letter cards in a pile so that they can be turned up one at a time, e.g. when 'a' is turned up, the player must take off the board any pictures starting with 'a'. etc. The first player with a blank board is the winner.

×	Ì	J
E	EX AN	
		-





#### Phonics games & activities

### **Phonics games: 3-letter words**

#### Making words from letter cards or bottle top letters

Use an egg-timer. How many words can you make in a minute? Refer to the letters according to the initial sounds they make and not the letter names.

**Word wheels** e.g. 'at' in centre – other letters around the circumference to make rat, cat, hat etc.

#### **Phonics Flippers**

#### **Circle of Sounds**

You will require a dinner plate or paper plate the same size, and a cup or lid, to draw two concentric circles.

Vowels go around the inner circle, and consonants around the outer circle. Play the game by pointing out 3-letter words, e.g. c - a - t.

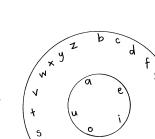
#### Comparing beginning, middle and end sounds

Set out a collection of 3-letter words and ask the student to listen for and find:

a) find all the words that start with e.g. 'b' (beginning sounds)

b) find all the words that end in e.g. 't' (end sounds).

c) find all the words whose middle sound is 'e' as in 'hen' (middle sounds)









3


# Sound Pictures

Aa







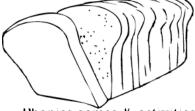




Bb








Phonics games & activities



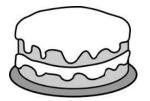








4

Cc
















Dd

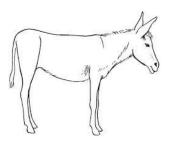














Ee








Ff














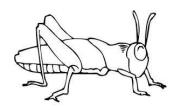
Gg













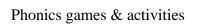
Ηh



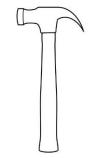














li



Jj









# Kk














LI

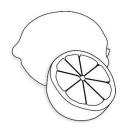




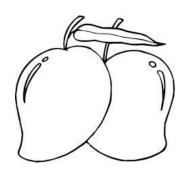























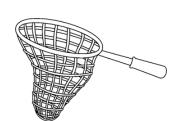


Nn















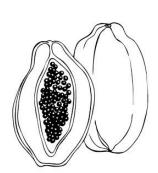











Рр


















Rr



























Τt








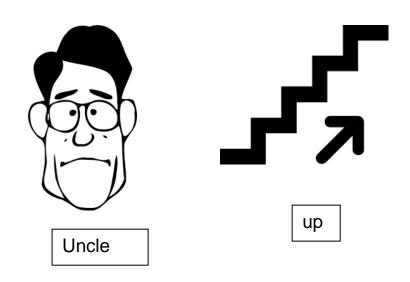






Uu






Vv







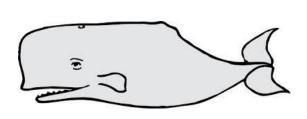
Ww





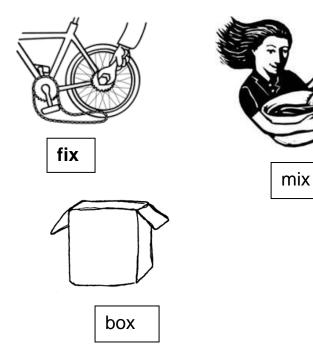




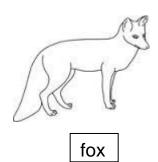




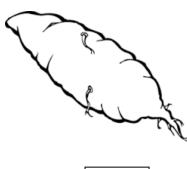
Xx at the end of:



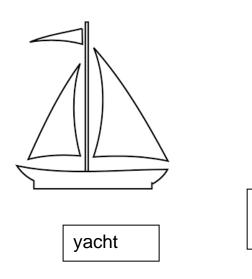










yam







Colour this square yellow

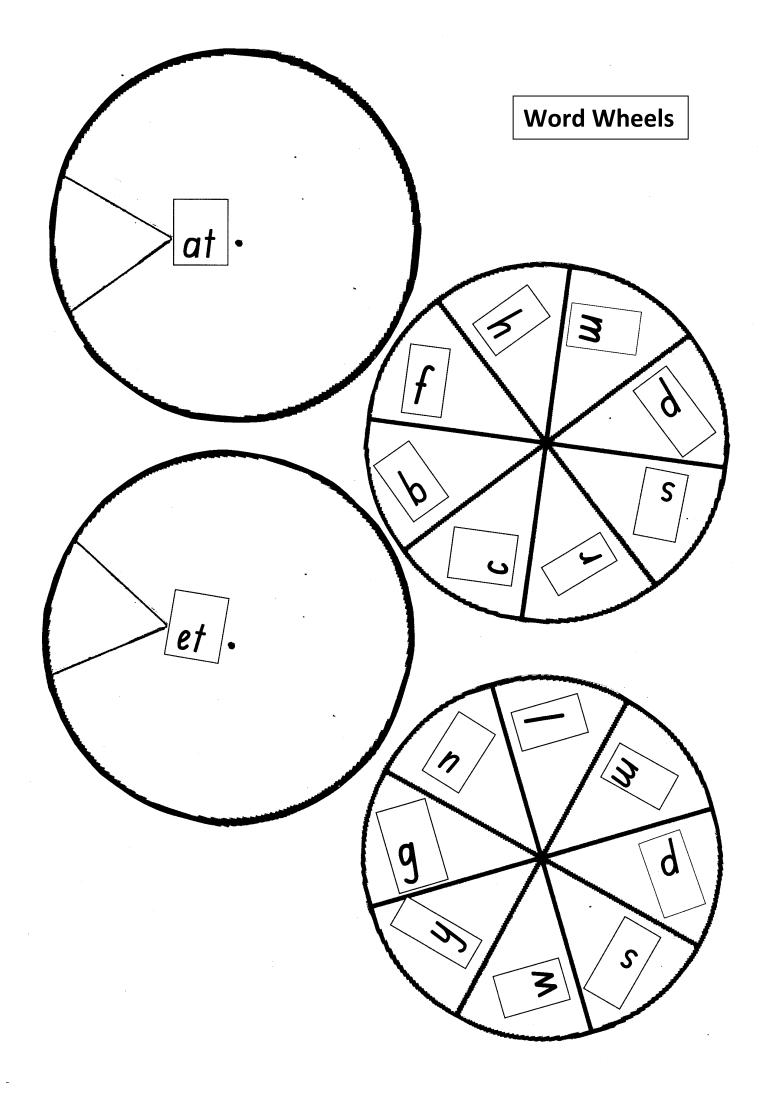
Zz

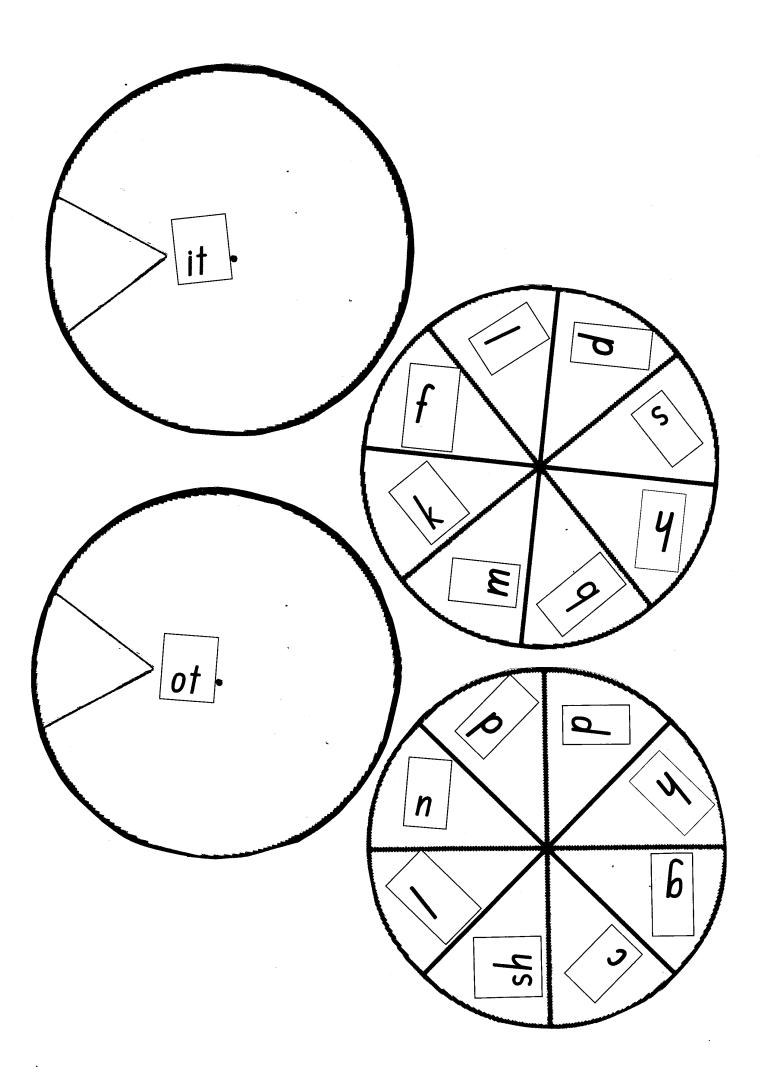


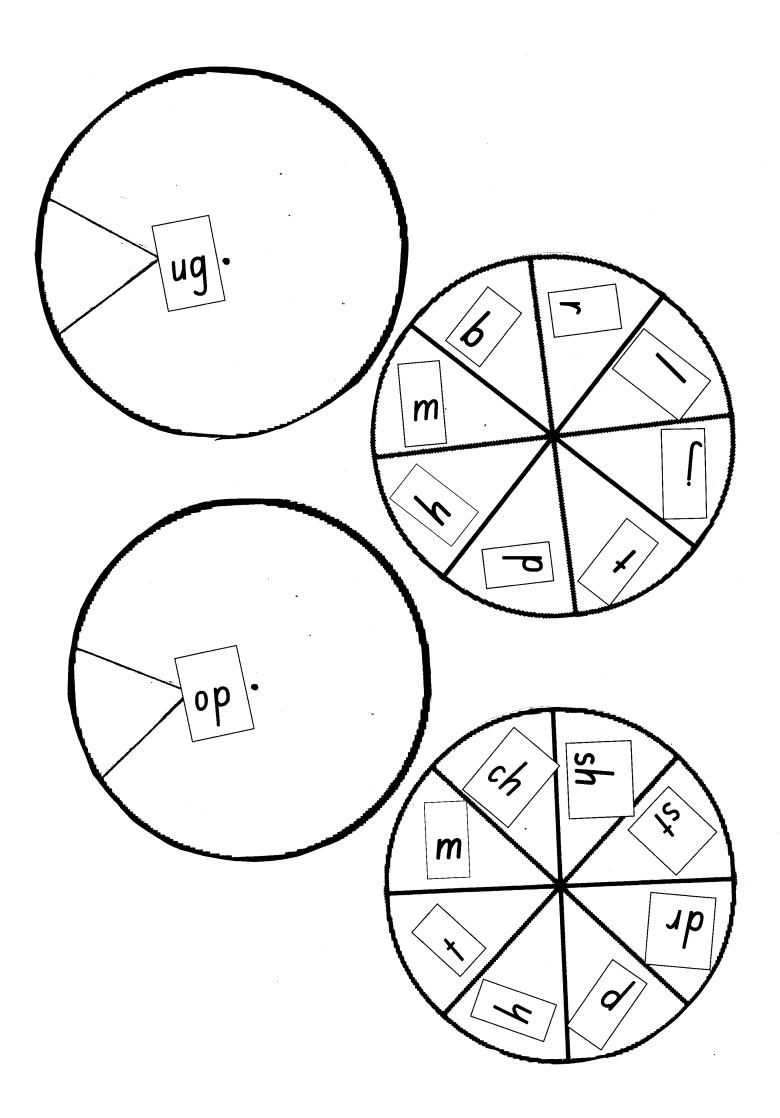


Bottle top letters (Cut out and attach with blue tack to plastic bottle tops.)









#### h-at f-at b-at c-at m-at s-at p-at r-at b-ad D-ad h-ad m-ad s-ad c-an m-an v-an p-an r-an l-ap t-ap c-ap m-ap s-ap yap d-en th-en h-en m-en t-en d-ed f-ed l-ed r-ed Sh-ed g-et j-et l-et n-et m-et p-et s-et w-et y-et b-it f-it h-it l-it p-it s-it b-in f-in s-in t-in w-in p-in f-og b-og d-og h-og l-og j-og c-ot d-ot g-ot h-ot j-ot l-ot n-ot p-ot r-ot sh-ot g-ut c-ut n-ut b-ut h-ut j-ut r-ut

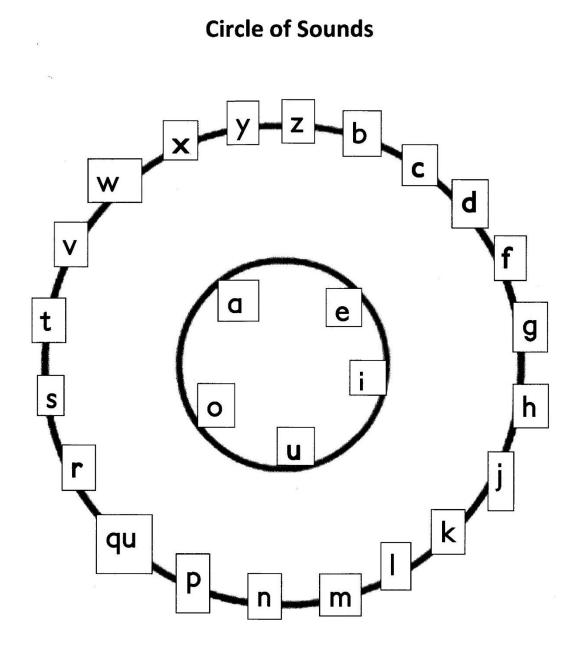
### 3-letter word combinations for word wheels or bottle top letters

### **Consonant blends**

**bl:** black blob **br:** brush brick cl: clip clop clap club clock cluck **cr:** crib crab crush crash crack dr: drum drag drop drip drill **fl:** flag flip flop fluff flock fr: frog frill ft: soft lift gl: glad gr: grip grab **Ik:** milk silk **mp:** jump lump pump dump nd: send bend lend mend pond sand hand band **nk:** tank think bunk pink wink sink ink **nt:** went bent sent tent hunt pl: plan plot plum plug pr: pram press prick print sc: scab **sk:** skip skin sl: slip slop slap slot slam st: just must rust dust best west nest test list fist lost tr: trip

Point to letters to make up 3-letter words. The student guesses the word, e.g. point to c – then – a – then - t

.



**The Cube** – place letters or sound pictures on each face. Throw in the air and say the name of whatever is on the surface facing up.

